

ECOLINE INTERIOR DOORS





WELCOME

From the very first day, when we opened our own front door, our focus at Glenview Doors has been to create next-generation wood doors capable of delivering exceptional beauty and strength. Architects, builders and homeowners can now feel and see this dedicated effort in every Glenview Door we construct.

Grey Workle

Greg Wozniak, Founder and member of the Glenview Doors Team



TABLE OF CONTENTS

INT	RO	DU	CT	ION

Glenview Products	2
Interior Door Construction	4
How To Order	6

INTERIOR DOORS STYLES

Solid Panel Designs	9
Metallic Inlay Panel Designs	11
With Glass Panel Designs	13

DETAILS & OPTIONS

Heights and Widths	15
Veneer Options	.17
Hardware	.19

Glenniew DOORS®

EMPLOYEE OWNED. BUILDING PARTNERS.

EXTERIOR DOORS



EUROTECH ENTRY DOORS WOOD

Glenview Doors are the world's only luxury wood doors crafted with EuroTech™ construction technology, so they won't warp or crack.



EUROTECH ENTRY ALUMINUM CLAD

These Glenview Doors combine proprietary EuroTech™ construction with an additional layer of ½" thick solid aluminum cladding to the exterior of your door for exceptional strength.



INICIO STEEL ENTRY DOOR

The INICIO Collection by Glenview Doors provides the thinnest profiles from Switzerland, thermally broken and powder coated for the most extraordinary steel entry doors.



PORTFOLIO OF PRODUCTS

Glenview offers a wide variety of high-quality exterior and interior doors to suit any design needs ensuring you'll find the perfect door to complement your home's aesthetic and functionality.

INTERIOR DOORS



LUXELINE INTERIOR DOORS

Our Luxeline Glenview Doors offer fully customizable, luxury interior doors — one-of-a-kind offering with solid core construction, magnetic latches and concealed hinges.



ECOLINE INTERIOR DOORS

The Ecoline interior doors are a solid-core interior door line designed to be a full package offering.

This line includes an eco-friendly veneer with magnetic latches and concealed hinges.

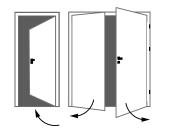


STEEL INTERIOR DOORS

Glenview Doors' sleek line of steel interior doors utilizes the thinnest profiles with endless customization options to fit every homes' needs.

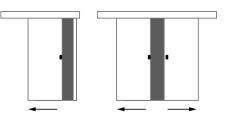


DOOR TYPES



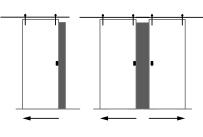
SWINGING

The Ecoline collection offers a variety of options for swinging doors. Standard hinges and magnetic latch hardware sets are included. Available in a variety of different designs and finishes to meet your needs.



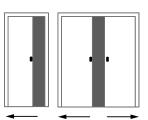
SLIDING

The Ecoline collection features a sleek selection of sliding doors, designed for modern interiors. Each door comes complete with a highquality sliding track and hardware for seamless operation. Available in a variety of sophisticated designs and finishes, these doors effortlessly blend style and functionality to enhance any space.



BARN

The Ecoline collection showcases an exquisite selection of barn doors. Each door purchase includes your barn door tracks and hardware. Our barn doors are available in a variety of sophisticated designs and finishes to perfectly complement your interior decor.



POCKET

The Ecoline collection features a refined selection of pocket doors Each door comes with high-quality hardware included. These doors are available in a range of elegant designs and finishes, ensuring a perfect match for your interior style. Our pocket doors are designed to glide effortlessly while offering the hidden advantage of maximizing your space with a clean, modern aesthetic.

IT'S ALL ABOUT THE DETAILS

ECOLINE SOLID CORE CONSTRUCTION

Our Ecoline interior doors are constructed with a solid core structure, ensuring durability and strength. These doors feature a robust fiber board core, surrounded by an eco-friendly veneer, offering a sustainable and stylish alternative to traditional wood. The combination of solid core and eco-friendly veneer creates beautifully crafted, modern interior doors that are both durable and environmentally conscious.



CROSSBAND:

MDF - Fiberboard of medium density.

CORE:

Durable, long-lasting natural fiber board, which decreases sound.

STILES:

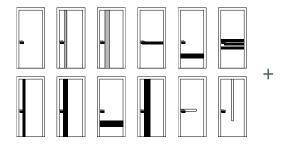
Solid engineered wood stiles and rails with matching edges.

DESIGN YOUR DOORS

FOLLOW THESE EASY STEPS TO CREATE YOUR PERFECT DOOR PACKAGE:

SELECT PANEL DESIGN

Choose from a variety of panel styles and layouts to create a door design that suits your aesthetic preferences and architectural needs.



O2 SELECT ECO-FRIENDLY VENEER

Choose from textured wood-like, smooth wood-like, or monochromatic veneer.

* For additional material and finish options see Glenview Luxeline interior doors.



Textured Wood-like Veneer



Veneer



Monochromatic Veneer

03 casing

Our Ecoline interior doors feature an elegant standard frame and casing option designed for easy installation.

* For more customization options, check out our Luxeline series, which offers four distinct frame and casing styles.



Casing



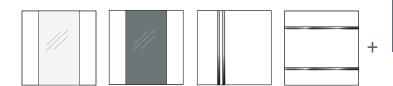
Wood-like

Monochromatic Casing

04 GLASS / METALLIC INLAY OPTIONS

Available on select door panel designs.

Enhance your door with glass inserts or decorative metallic inlays, selecting from a range of styles and levels of transparency to suit your privacy and design preferences.



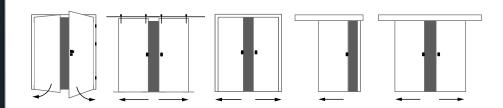
05 **CHOOSE HARDWARE**

Select the perfect hardware, including handles, hinges, and locks, to ensure both function and style are aligned with your overall design.



06 DOOR TYPE & FUNCTION

Choose from swinging, barn, pocketing, and sliding options to create a seamless interior door package throughout your home for bedrooms, hallways, closets and more!



CONTACT YOUR GLENVIEW DEALER

For product samples, more information, and to submit a quote request.



FINISH OPTIONS

SOLID PANEL DESIGNS

Featuring a sleek and minimalist design, our Ecoline interior doors offer simple solid panel designs in a variety of finish options. Achieve your desired look with our high-quality, elegant standard frame and casing.

PANEL STYLE



GD-ECV-SAO

FINISH OPTIONS



Veneer


Textured Wood-like



Smooth Wood-like Veneer



Monochromatic Veneer





Glenview Doors Ecoline doors are distinguished by exceptional resistance to abrasion and moisture, ensuring durability in everyday use. Their meticulously layered composition beautifully captures the depth and texture of natural wood, offering an authentic and refined aesthetic.





INLAY OPTIONS

METALLIC INLAY DESIGNS


Ecoline interior doors with decorative inlays showcase sleek, contemporary aesthetics and meticulous craftsmanship. Available in a variety of designs and finishes, these doors offer a sophisticated touch that enhances any interior space while maintaining minimalist elegance

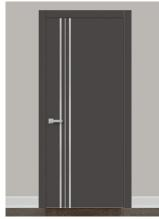


PANEL STYLES

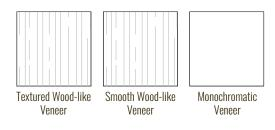








FINISH OPTIONS





Glenview Doors Ecoline doors are distinguished by exceptional resistance to abrasion and moisture, ensuring durability in everyday use. Their meticulously layered composition beautifully captures the depth and texture of natural wood, offering an authentic and refined aesthetic.

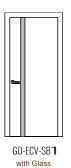


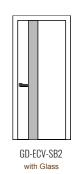
GLASS INLAY DESIGNS

Contemporary interior doors with glass panels are a perfect blend of functionality and style, allowing natural light to flow through your space while adding an element of design. These doors are ideal for creating an open, airy atmosphere without sacrificing privacy. The glass panels can be customized in various styles offering both aesthetic appeal and practical benefits.

FINISH OPTIONS

PANEL STYLE





FINISH OPTIONS







Textured Wood-like Veneer

Monochromatic Veneer

GLASS OPTIONS










Satinato Glass

Black Glass



Glenview Doors Ecoline doors are distinguished by exceptional resistance to abrasion and moisture, ensuring durability in everyday use. Their meticulously layered composition beautifully captures the depth and texture of natural wood, offering an authentic and refined aesthetic.





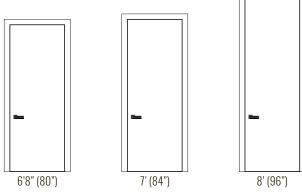


HEIGHTS AND WIDTHS

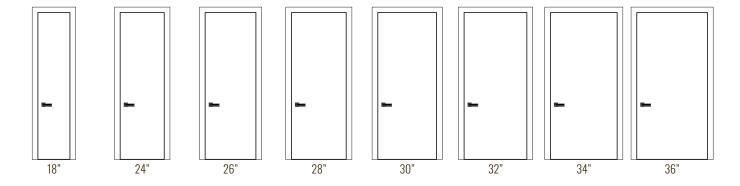
ECO FRIENDLY VENEER, STANDARD SIZING, PREMIUM SOLID CORE

Our Ecoline interior doors offer the perfect blend of customization and convenience. While these doors are available in standard sizes, you can personalize them with a variety of finishes, glass options, functions, and hardware to suit your unique style and needs. Enjoy the flexibility of semi-custom design with the reliability of our high-quality, standard-sized doors.*

HEIGHTS



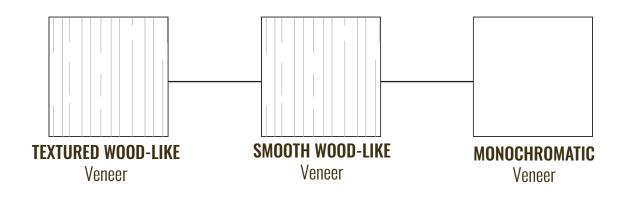
WIDTHS



^{*}Minimum Order Quantity: 5 door units



VENEER OPTIONS



Ecoline interior doors offer a range of finishes to suit any style. Choose from veneers designed to mimic the natural beauty of real wood or opt for our painted finishes that provide a premium, smooth look.

MONOCHROME



WOOD-LIKE



Printed colors may vary slightly from actual product finishes. Contact your local Glenview dealer to view actual product and finish color samples.

DOOR HARDWARE




MAGNETIC LATCH LEVER STYLES

The Glenview Doors magnetic latching system, crafted in Italy, ensures a softer close and enhances the door's sleek design, making it a superior choice for homeowners seeking a quieter, more elegant alternative to standard latches.



FINISHES



^{*} Not all levers are available in all finishes. See dealer for more information.

CONCEALED DOOR HINGES

The concealed hinges from Glenview Doors are hidden, providing superior operation and a sleek, modern aesthetic.

These hinges are designed to be so discreet that they remain unnoticed, except when you take a moment to admire the advanced technology behind them.

This innovative design ensures that the focus remains on the elegance of the door itself, enhancing the overall look and functionality of your home.





< STANDARD HINGE

Our concealed hinges are a high quality, durable concealed hinge perfect for any project.

Available in Chrome, Gold, White, Black

< LATCHING SYSTEM

Experience the perfect blend of elegance and innovation with our Italian magnetic latching system. Designed to elevate both style and functionality, this system quarantees a soft, quiet close every time. Its sleek, modern design adds a touch of sophistication to any room, while the built-in privacy function offers seamless convenience.





At the heart of every home is the attention to detail, the craftsmanship that stands the test of time, and the quality that transforms spaces into sanctuaries. With every Ecoline door, we help you create the home you love, one beautiful detail at a time.

Your satisfaction is our priority—if you have any concerns or are not completely satisfied, please contact us directly at 877-379-3667.

For product care and maintenance, along with warranty information, please visit www.glenviewdoors.com.





